Guide for portrait reference photos

SnehaColoursoft
Artist behind: Sneha Bhosale

Website <u>www.snehacoloursoft.com</u>


Email work.snehacoloursoft@gmail.com


A portrait is replica of the photo. So here are the examples of good photo


Good lighting

No shadow on the face so all the features are clearly seen

Preferrably take photo at the eye level so that all features are clearly seen







How to take a photo for a portrait

Take photo at eye level of the animal, preferably in the natural light Ensure that all features are clear







Here are the examples of bad photos

Long shots, Blurry, low light photos

Photo of the animal or the bird not clear

